	2019	2020	2021
January	\$51,171	\$51,117	\$21,954
February	\$46,428	\$45,765	\$27,236
March	\$48,974	\$27,643	\$27,736
April	\$48,021	\$9,240	\$27,459
May	\$49,095	\$11,150	\$28,345
June	\$41,244	\$16,267	\$30,268
July	\$47,096	\$22,160	\$32,972
August	\$48,181	\$21,738	\$31,013
September	\$42,787	\$22,375	\$30,064
October	\$46,230	\$23,871	\$32,817
November	\$44,004	\$21,518	
December	\$40,638	\$22,703	
Total	\$553,869	\$295,547	\$289,864

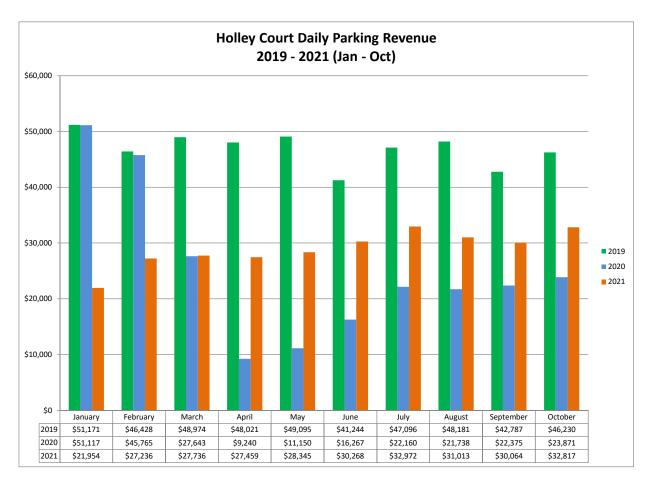
2019 - 2020 Percentage Change

-47%

2019-2021 Percentage Change Through 10/31

-38%

2020 - 2021 Percentage Change Through 10/31 **15%**



Updated by: Sean Keane Last Updated: 11/16/21

	2019	2020	2021
January	\$32,115	\$30,402	\$8,613
February	\$30,944	\$30,473	\$10,813
March	\$30,156	\$16,962	\$11,474
April	\$31,207	\$3,104	\$11,670
May	\$36,778	\$4,093	\$12,870
June	\$33,707	\$7,948	\$15,653
July	\$33,231	\$10,597	\$18,859
August	\$35,351	\$10,751	\$17,547
September	\$31,607	\$10,396	\$19,313
October	\$35,282	\$10,401	\$17,454
November	\$29,000	\$7,627	
December	\$27,785	\$8,224	
Total	\$387,163	\$150,978	\$144,266

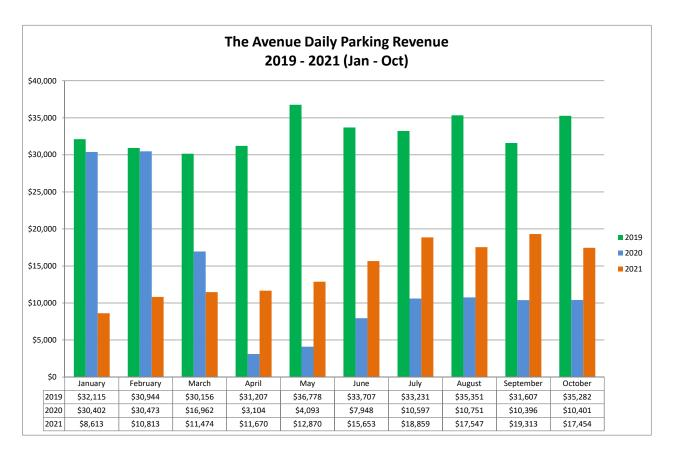
2019 - 2020 Percentage Change

-61%

2019 - 2021 Percentage Change Through 10/31

-56%

2020 - 2021 Percentage Change Through 10/31 **7%**



Updated By: Sean Keane Last Updated: 11/16/21

	2019	2020	2021
January	\$41,869	\$29,451	\$10,695
February	\$42,389	\$29,047	\$17,091
March	\$48,403	\$16,156	\$17,485
April	\$46,015	\$4,985	\$17,691
May	\$44,283	\$5,409	\$18,899
June	\$43,824	\$9,644	\$24,309
July	\$45,698	\$13,718	\$24,356
August	\$38,862	\$15,295	\$24,837
September	\$32,221	\$16,749	\$21,435
October	\$32,147	\$17,340	\$24,943
November	\$23,327	\$9,996	
December	\$25,293	\$8,924	
Total	\$464,331	\$176,714	\$201,741

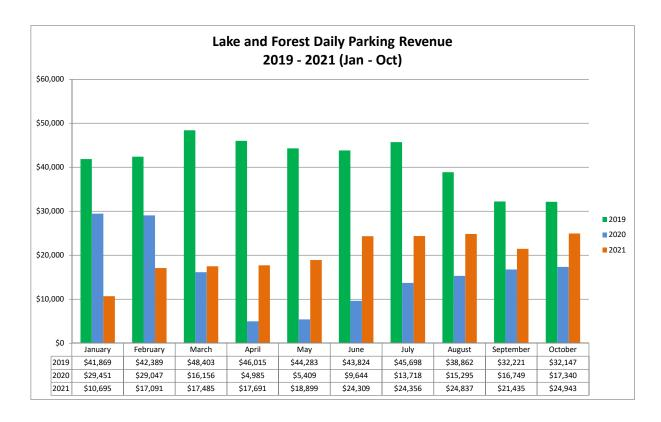
2019 - 2020 Percentage Change

-62%

2019 - 2021 Percentage Change Through 10/31 -51%

2020 - 2021 Percentage Change Through 10/31

28%



Updated By: Sean Keane Last Updated: 11/16/21