	2019	2020	2021	2022
January	\$51,171	\$51,117	\$21,954	\$29,514
February	\$46,428	\$45,765	\$27,236	\$29,721
March	\$48,974	\$27,643	\$27,736	
April	\$48,021	\$9,240	\$27,459	
May	\$49,095	\$11,150	\$28,345	
June	\$41,244	\$16,267	\$30,268	
July	\$47,096	\$22,160	\$32,972	
August	\$48,181	\$21,738	\$31,013	
September	\$42,787	\$22,375	\$30,064	
October	\$46,230	\$23,871	\$32,817	
November	\$44,004	\$21,518	\$28,227	
December	\$40,638	\$22,703	\$29,983	
Total	\$553,869	\$295,547	\$348,074	\$59,235

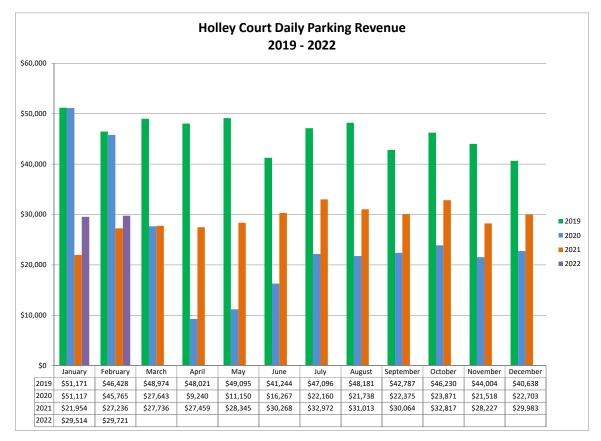


2019 - 2021 Percentage Change

-37%

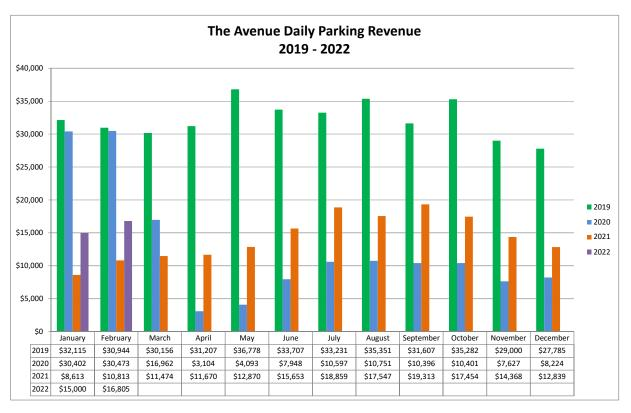
2019 - 2022 Percentage Change Through 02/28 **-39%**

2021 - 2022 Percentage Change Through 02/28 **20%**

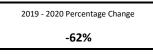


	2019	2020	2021	2022
January	\$32,115	\$30,402	\$8,613	\$15,000
February	\$30,944	\$30,473	\$10,813	\$16,805
March	\$30,156	\$16,962	\$11,474	
April	\$31,207	\$3,104	\$11,670	
May	\$36,778	\$4,093	\$12,870	
June	\$33,707	\$7,948	\$15,653	
July	\$33,231	\$10,597	\$18,859	
August	\$35,351	\$10,751	\$17,547	
September	\$31,607	\$10,396	\$19,313	
October	\$35,282	\$10,401	\$17,454	
November	\$29,000	\$7,627	\$14,368	
December	\$27,785	\$8,224	\$12,839	
Total	\$387,163	\$150,978	\$171,473	\$31,805
2019 - 2020) Percentage Char - 61%	nge		
2019 - 2020	-	nge		
	-			
	-61%			
2019 - 202:	-61% 1 Percentage Char -56%	nge		
2019 - 2023	-61% 1 Percentage Chai -56% 2 Percentage Chai	nge		
2019 - 2023	-61% 1 Percentage Chair -56% 2 Percentage Chair rough 02/28	nge		
2019 - 2023	-61% 1 Percentage Chai -56% 2 Percentage Chai	nge		
2019 - 202: 2019 - 202: Th 2021 - 202:	-61% 1 Percentage Chain -56% 2 Percentage Chain rough 02/28 -50% 2 Percentage Chain 2 Percentage Chain	nge		
2019 - 202: 2019 - 202: Th 2021 - 202:	-61% 1 Percentage Char -56% 2 Percentage Char rough 02/28 -50%	nge		

64%



	2019	2020	2021	2022
January	\$41,869	\$29,451	\$10,695	\$22,638
February	\$42,389	\$29,047	\$17,091	\$23,160
March	\$48,403	\$16,156	\$17,485	
April	\$46,015	\$4,985	\$17,691	
May	\$44,283	\$5,409	\$18,899	
June	\$43,824	\$9,644	\$24,309	
July	\$45,698	\$13,718	\$24,356	
August	\$38,862	\$15,295	\$24,837	
September	\$32,221	\$16,749	\$21,435	
October	\$32,147	\$17,340	\$24,943	
November	\$23,327	\$9,996	\$22,171	
December	\$25,293	\$8,924	\$24,887	
Total	\$464,331	\$176,714	\$248,799	\$45,798



2019 - 2021 Percentage Change

2019 - 2022 Percentage Change Through 02/28 **-46%**

2021 - 2022 Percentage Change Through 02/28 **65%**

