	2019	2020	2021	2022
January	\$51,171	\$51,117	\$21,954	\$29,514
February	\$46,428	\$45,765	\$27,236	\$29,721
March	\$48,974	\$27,643	\$27,736	\$31,695
April	\$48,021	\$9,240	\$27,459	\$29,852
May	\$49,095	\$11,150	\$28,345	\$36,200
June	\$41,244	\$16,267	\$30,268	\$37,855
July	\$47,096	\$22,160	\$32,972	\$38,616
August	\$48,181	\$21,738	\$31,013	\$39,707
September	\$42,787	\$22,375	\$30,064	\$33,824
October	\$46,230	\$23,871	\$32,817	\$31,280
November	\$44,004	\$21,518	\$28,227	\$34,211
December	\$40,638	\$22,703	\$29,983	
Total	\$553,869	\$295,547	\$348,074	\$338,264

2019 - 2020 Percentage Change

-47%

2019 - 2021 Percentage Change

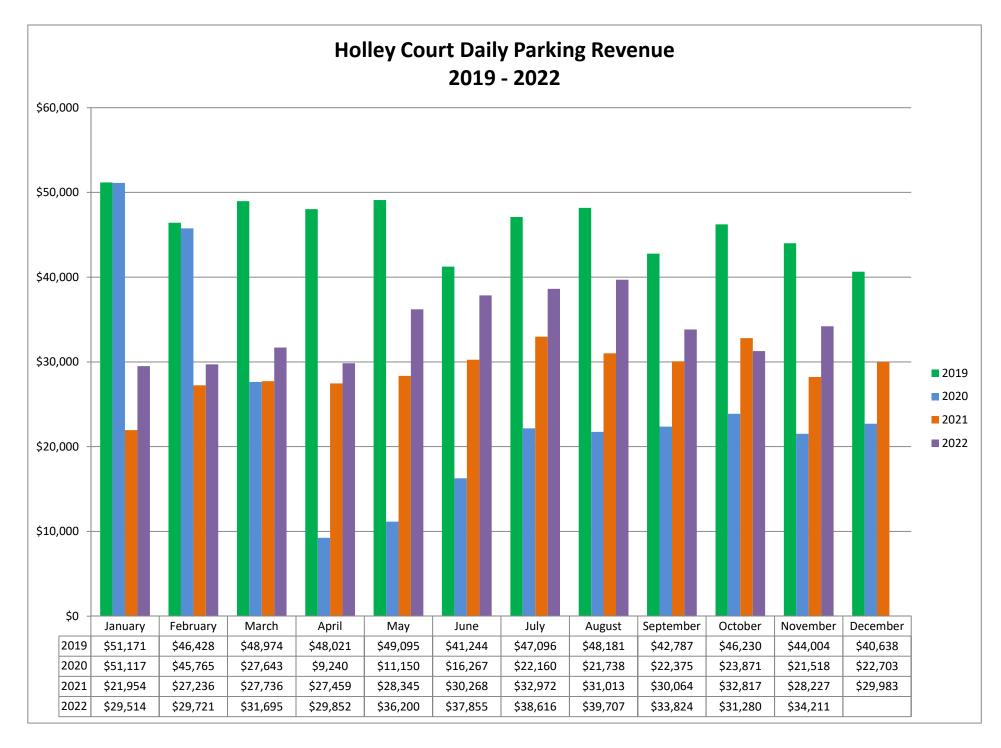
-37%

2019 - 2022 Percentage Change Through 11/30

-27%

2021 - 2022 Percentage Change Through 11/30

17%



Updated by: Sean Keane Last Updated: 12/15/22

	2019	2020	2021	2022
January	\$32,115	\$30,402	\$8,613	\$15,000
February	\$30,944	\$30,473	\$10,813	\$16,805
March	\$30,156	\$16,962	\$11,474	\$15,968
April	\$31,207	\$3,104	\$11,670	\$17,406
May	\$36,778	\$4,093	\$12,870	\$19,676
June	\$33,707	\$7,948	\$15,653	\$17,454
July	\$33,231	\$10,597	\$18,859	\$18,883
August	\$35,351	\$10,751	\$17,547	\$21,024
September	\$31,607	\$10,396	\$19,313	\$18,991
October	\$35,282	\$10,401	\$17,454	\$20,663
November	\$29,000	\$7,627	\$14,368	\$17,382
December	\$27,785	\$8,224	\$12,839	
Total	\$387,163	\$150,978	\$171,473	\$181,870

2019 - 2020 Percentage Change

-61%

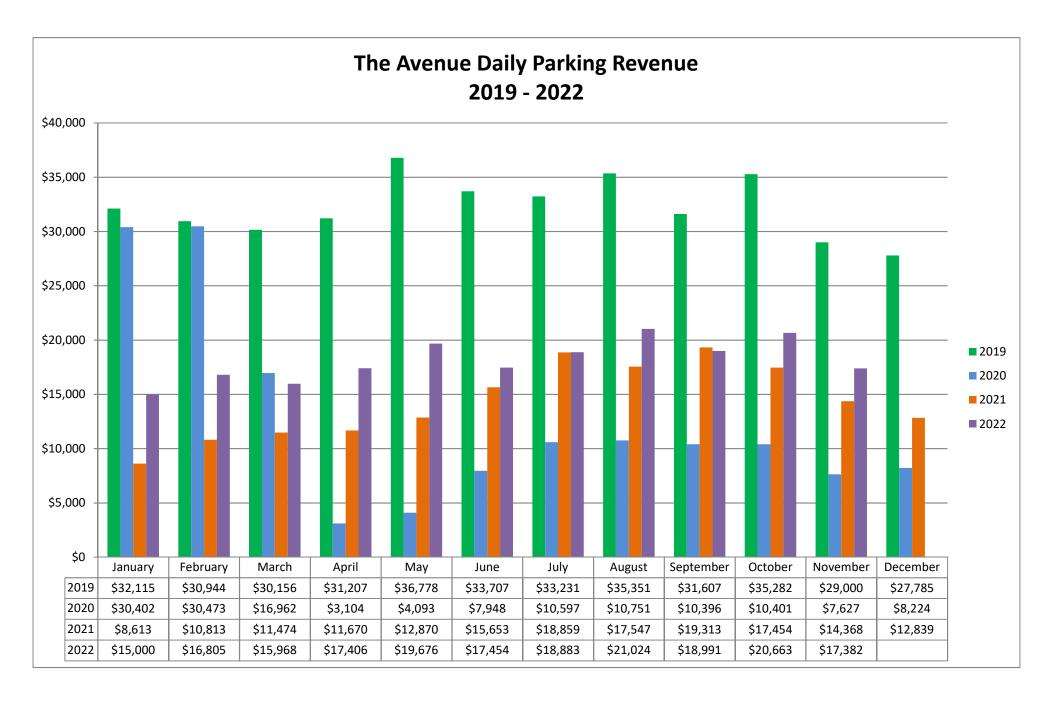
2019 - 2021 Percentage Change

-56%

2019 - 2022 Percentage Change Through 11/30

Through 11/30

-45% 2021 - 2022 Percentage Change 26%



Updated By: Sean Keane Last Updated: 12/15/22

	2019	2020	2021	2022
January	\$41,869	\$29,451	\$10,695	\$22,638
February	\$42,389	\$29,047	\$17,091	\$23,160
March	\$48,403	\$16,156	\$17,485	\$25,256
April	\$46,015	\$4,985	\$17,691	\$25,137
May	\$44,283	\$5,409	\$18,899	\$25,172
June	\$43,824	\$9,644	\$24,309	\$26,948
July	\$45,698	\$13,718	\$24,356	\$27,270
August	\$38,862	\$15,295	\$24,837	\$28,284
September	\$32,221	\$16,749	\$21,435	\$27,506
October	\$32,147	\$17,340	\$24,943	\$26,839
November	\$23,327	\$9,996	\$22,171	\$25,779
December	\$25,293	\$8,924	\$24,887	
Total	\$464,331	\$176,714	\$248,799	\$283,989

2019 - 2020 Percentage Change

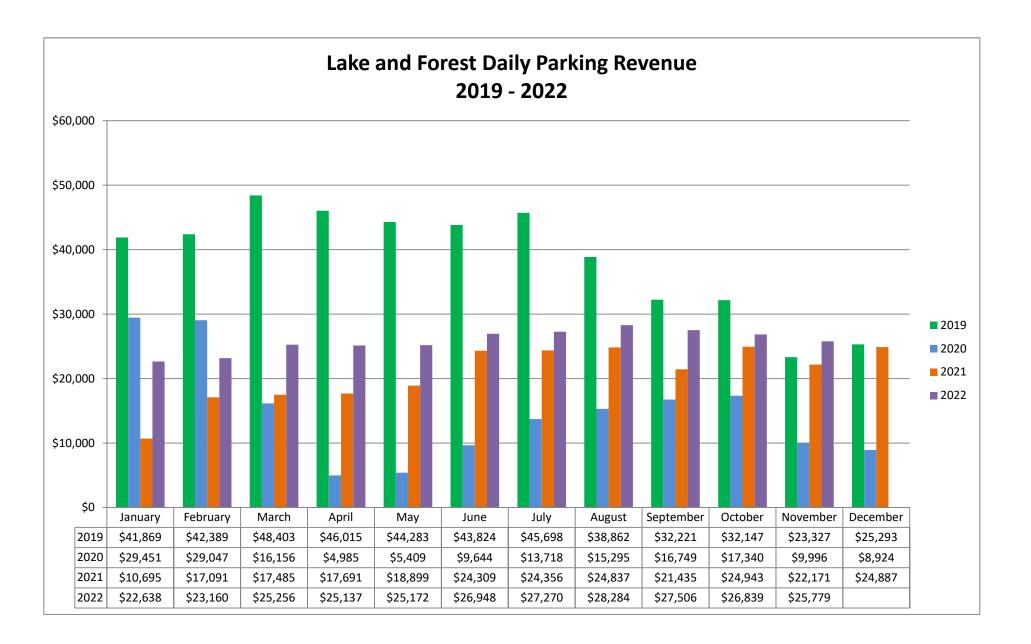
-62%

2019 - 2021 Percentage Change

-46%

2019 - 2022 Percentage Change
Through 11/30
-35%

2021 - 2022 Percentage Change Through 11/30 **27%**



Updated By: Sean Keane Last Updated: 12/15/22